Legal and additional information

About Samsung Electronics Co., Ltd.

Samsung Electronics Co., Ltd. is a global leader in semiconductor, telecommunication, digital media and digital convergence technologies with 2011 consolidated sales of US\$143.1 billion. Employing approximately 206,000 people in 197 offices across 72 countries, the company operates two separate organizations to coordinate its nine independent business units: Digital Media & Communications, comprising Visual Display, Mobile Communications, Telecommunication Systems, Digital Appliances, IT Solutions, and Digital Imaging; and Device Solutions, consisting of Memory, System LSI and LED. Recognized for its industry-leading performance across a range of economic, environmental and social criteria, Samsung Electronics was named the world's most sustainable technology company in the 2011 Dow Jones Sustainability Index. For more information, please visit www.samsung.com

For more information

For more information about Samsung Premium Displays, visit www.samsunglfd.com



Copyright © 2013 Samsung Electronics Co. Ltd. All rights reserved. Samsung is a registered trademark of Samsung Electronics Co. Ltd. Specifications and designs are subject to change without notice. Non-metric weights and measurements are approximate. All data were deemed correct at time of creation. Samsung is not liable for errors or omissions. All brand, product, service names and logos are trademarks and/or registered trademarks of their respective owners and are hereby recognized and acknowledged.

Microsoft and Windows are trademarks of Microsoft Corporation in the United States, other countries, or both.

Samsung Electronics Co., Ltd. 416, Maetan 3-dong, Yeongtong-gu Suwon-si, Gyeonggi-do 443-772, Korea

www.samsung.com

Samsung premium signage displays (PEC, LEC Series)

High-quality, convenient, operation efficient displays designed for virtually continuous business use





Broadcast important company messages consistently, flexibly and economically

With the availability of almost limitless purchasing options online, brick-and-mortar stores must compete to capture the attention of modern shoppers. Electronic visual displays can help by presenting valuable information about products and promotions. These displays can contribute positively to other types of business environments also, including transportation terminals, medical establishments and financial institutions. Critical, timely information, such as flight schedules, health tips and interest rates, helps inform company employees and customers.

To provide the highest performance, electronic visual displays must be durable enough to consistently operate on a virtually continuous basis. They must offer straightforward content and display control for the employees responsible for creating visual content. In addition, displays must be cost-effective at the installation stage and during ongoing operation.

Samsung premium signage displays fulfill these needs. The displays are designed to operate nearly continuously, yet cost-effectively. Company employees can readily create and display images using a wide range of content. The displays are designed to be robust and durable, with straightforward installation.



Figure 1. High-performing Samsung premium signage displays

BROCHURE

Commercial-grade durability for virtually continuous usage

Samsung premium signage displays are designed to operate reliably and around the clock to deliver important business messages. The displays are protected with Protection Glass, which is designed for use in commercial environments. High brightness promotes clear content display in various conditions.

Accessible content and display control

Employees can schedule, update and control Samsung premium signage displays locally or remotely with the MagicInfo™ solution. MagicInfo™ solution enables users to schedule, play and update content readily. Users can create, schedule and display a wide range of contents with the embedded media player and manage customized rich content with the optional Plug-in Module (PIM).

Cost-effective display operation

Samsung premium signage displays include several costsaving features:

- Reduced power consumption and lower heat emissions result in lower energy costs.
- The ability to operate without attention over long periods of time avoids maintenance expense. the entire back of the display panel.
- LED BLU (backlight unit) technology and powersaving features further decrease energy use and reduce operating expenses.
- Straightforward installation helps reduce labor and operational costs.

Improve the quality and efficiency of video displays with LED technology

Samsung premium signage displays use Samsung edgetype LED technology. With this technology, LED lamps are built into the panel around the edges of the display. The lamps emit light on the panel's sides, reducing the depth of the displays. A narrower depth contributes to a streamlined appearance and easier installation.

These cost-efficient displays are built with a thin screen that requires fewer LED lamps, resulting in reduced power consumption and lower heat emissions. The lamps and, therefore, the displays can operate efficiently over long periods of time without costly servicing and maintenance.

The LED technology also contributes to high quality. Samsung Premium display images are vibrant and realistic, with lifelike pictures. Display images are designed to be easy to see, with a glare-proof surface that further enhances viewing. Haze levels of 44 percent for the PEC models and 11 percent for the LEC models plus high brightness (700 nits) provide efficient message delivery in various display environments. With this level of quality, important company messages can be displayed around the clock with a consistent viewing experience.





Figure 2. Samsung premium signage displays in retail and QSR environments





Display a variety of media types and control content with a convenient interface

Samsung premium signage displays provide numerous features to promote simpler content management, including scheduling, updating and controlling. Users can perform these functions locally or remotely with the included RJ45 remote control. This convenience helps conserve staff resources and lower operational expenses.

Simplify digital display content management with the MagicInfo™ Premium solution

The Samsung MagicInfo™ Premium solution, designed for use with single video displays or small video walls, includes a straightforward graphical user interface (GUI). This interface can be deployed by almost anyone to create quality video display content. The solution is designed to help simplify content scheduling and publishing with dragand-drop functionality.

The software supports various multimedia elements without the need to convert them to a particular format. The Script Wizard guides creative and interactive content development, and DataLink and Mobile Management help users present content in near-real time with the following functions:

- Reload data from a shared folder automatically
- Add price lists, waiting lists and so on
- Direct text conversion to icon

BROCHURE

- Establish a database connection
- Manage and monitor content with the extended software package



Figure 3. Embedded MagicInfo $^{\text{TM}}$ Premium S Player software features USB AutoPlay and content or templates saved in LFD internal memory.

Samsung MagicInfo™ solutions offer various options to support specific customer requirements:

- The embedded MagicInfo™ Lite solution enables users to perform standalone content scheduling and play back.
- The embedded MagicInfo™ Premium S Playerenables content managers to create, schedule and play standalone content.
- With the embedded MagicInfo[™] Premium S Player and MagicInfo™ Premium Server, users can perform basic network management tasks.
- MagicInfo™ Premium i Player and MagicInfo™ Premium Server can be used to perform device management with database integration and mobile management as well as contents schedule and playback.

Customize content with the optional Samsung

Samsung premium signage displays meet the requirements for Intel® Open Pluggable Specification (OPS) connectivity. The PIM uses OPS to enable power and video source delivery through a single cable. No additional power cord is needed. The OPS standard supports scalable digital signage applications that can readily network with other equipment, simplifying interoperability and application upgrades. The OPS standard provides users with options from various vendors.



Figure 4. Samsung PIM

Expand the range of media display options with the economical, built-in Samsung Smart Signage **Platform**

Samsung Smart Signage Platform eliminates the need for customers to purchase, install or use an external PC or media player. MagicInfo™ Premium S Player and MagicInfo™ Lite applications perform the media player functions.

These embedded solutions are designed to enable the large format display (LFD) to operate as a standalone unit. Users can readily display multimedia files and templates saved in USB memory by plugging a USB drive into the USB port. Users can save multimedia or other content in internal memory and create customized content with preinstalled templates using the remote control. In addition to content creation and playback, local scheduling can be performed with the remote control.

Built within a microchip, the internal media player has a CPU with an impressive processing speed and cache size. The powerful CPU offers convenient storage and plays a wide range of media types.database integration and mobile management.

For customers already using MagicInfo™ Lite, the PEC model provides MagicInfo™ Lite with MagicInfo™ Premium S Player. MagicInfo™ Lite is the embedded media player version that provides basic function of content playback and scheduling.

With the PEC model, users can display content from a broad range of media nearly continuously. The media player can deliver multiple content types simultaneously, such as entertainment and advertisements in two separate windows, supporting greater content flexibility. The displays include 8 GB of storage so that users can conveniently manage content files. A display bit rate of 30 megabits per second (Mbps) allows higher quality content.



Figure 5. MagicInfo™ software helps users incorporate content from myriad media types.





BROCHURE

Operational features to help reduce energy use and TCO

Support near-continuous content play with Auto Source Switching

Using the Auto Source Switching feature, users can maintain virtually constant, seamless content display. This feature automatically changes the display from one content source to another when the original source fails. Source recovery enables a content source to be used as a backup for ongoing play when another source is unavailable. This feature helps ensure that business content remains available.

Safeguard displays with Protection Glass

Designed for commercial environments, the LEC model has a mechanical structure that allows third-party service providers to install protection glass according to customer needs. The glass helps prevent the display from being damaged by hazardous objects and dust.



Figure 6. Protection Glass


BROCHURE

Reduce total cost of ownership (TCO) through lower operational costs and greater durability

Samsung premium signage displays are highly durable and designed for operation 24 hours per day, seven days per week. Low power consumption and heat emissions help protect the environment and the company's bottom line.

BLU technology and power-saving features lower electricity use, reducing operating expenses. The innovative cooling technologies of Samsung displays improve heat dissipation while lowering internal temperatures. This process enables the displays to operate efficiently and consistently over longer periods of time without costly servicing and maintenance.

Extended use does not compromise the quality of company messages. Built with industry-leading imaging technology, Samsung premium signage displays produce images that remain more vibrant and realistic than images produced by other displays in their class.



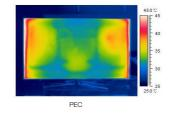


Figure 7. Lower heat emissions

Simplify installation with slim, lightweight models

Unlike traditional projectors and screens, LED LFDs can be installed readily with no special equipment.

Both PE and LE Series LFDs are easier to handle than CCFL LFDs. LED LFDs weigh significantly less than CCFL LFDs—as little as 25.1 kg (55.3 lb).

The technology behind both the edge-type PE Series and slim direct-type LE Series also reduces the depth of the displays. This design produces screens as thin as 32.2 mm (1.27 in.).

The LFDs include a pivot display that enables both portrait and landscape orientations and movable stands for flexible installation options.

Enhance content display with built-in connectivity

Samsung LED LFD displays offer powerful connectivity, with built-in RJ45 and RS-232 connections. Unlike many conventional LFDs, PE Series displays permit both network connections to be used simultaneously.

Using a Digital Visual Interface (DVI) loop out, a single display image can be shared with nearby displays. This innate connectivity eliminates the need to purchase separate video signal distributors for each display, reducing equipment costs.

These LED LFDs also have powerful built-in stereo speakers that enhance the impact of messages.

Users can optimize display space through the following elements:

- Longer content delivery, up to 15 m (49.2 ft), using the DisplayPort®
- Smaller connectors
- RJ45 port (even when using a combination of RJ45 and RS-232 ports) for remote control

These features reduce spatial limitations and enable users to configure the display setup to match the business environment.

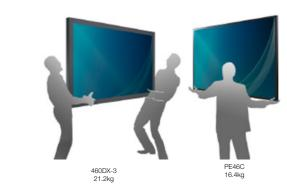


Figure 8. Lightweight design for easier installation





Features and benefits

BROCHURE

Features	Benefits	
Samsung edge-type LED technology	Slender display depth for streamlined appearance and easier installation Higher brightness	
Glare-proof surface	Clear image viewing	
Haze levels of 44 percent for PEC models and 11 percent for LEC models	High image quality in various display environments	
RJ45 remote control	Convenient display operation from remote locations	
Simultaneous display of multiple content types	Greater message flexibility	
8 GB storage	Expanded content warehouse	
30 Mbps display bit rate	Higher quality messages	
Built-in content manager	Accessible content storage and management	
Smart Scheduling	Granular control over how and when content is displayed	
Built-in professional signage player	Content play without the need for a PC	
1 GHz dual core processor with 512 KB cache size	High performance level, equal to two PCs	
Auto Source Switching	Virtually continuous, seamless content display	
Embedded media player	Availability of content from a broad range of media	
MagicInfo™ Lite and MagicInfo™ Premium S	Convenient content display for one or multiple displays	
Optional Samsung PIM	Power and video source delivery through a single cable	
Protection Glass	Display glass safety	
BLU technology and power- saving features	Lower power consumption and cost savings	
Lightweight design	Decreased space and time needed for installation	

Provide critical company information with premium, stable, cost-efficient displays

Samsung premium displays address a diverse combination of business requirements:

- High-quality displays help broadcast important company information with vibrant, attractive images.
- Usability features help employees conveniently create compelling, customized messages.
- Displays are sturdily designed to withstand commercial conditions and many hours of nearly continuous use provides high reliability.
- Energy-saving features and durability reduce operating costs.

Specifications

			PE40C	PE46C	PE55C
	Diagor	nal Size	40"	46"	55"
		pe	60Hz LED BLU	60Hz LED BLU	60Hz LED BLU
	Reso	lution	1920x1080 (16:9)	1920x1080 (16:9)	1920x1080 (16:9)
	Pixel Pit	tch(mm)	0.15375(H) X 0.46125(V)	0.17675(H) X 0.53025(V)	0.21(H) X 0.63(V)
	Active Displa		885.6(H) X 498.15(V)	1018.08(H) X 572.67(V)	1209.6(H) X 680.4(V)
	Brightne	ess(Typ.)	700nit	700nit	700nit
	Contrast Ratio		4000:1	4000:1	4000:1
	Viewing Angle(H/V)		178:178	178:178	178:178
	Response Time(G-to-G)		8ms	8ms	8ms
	Display	Colors	16.7M	16.7M	16.7M
	Color		70%	70%	70%
	Dynam		-	-	-
	H-Scanning		30 ~ 81kHZ	30 ~ 81kHZ	30 ~ 81kHZ
Display			56 ~ 75HZ	56 ~ 75HZ	56 ~ 75HZ
	V-Scanning Frequency Maximum Pixel Frequency		148.5MHz	148.5MHz	148.5MHz
	17723 111721111 12	RGB	D-Sub, DVI-D, Display Port(1.2)	D-Sub, DVI-D, Display Port(1.2)	D-Sub, DVI-D, Display Port(1.:
	INPUT		Component(CVBS common),	Component(CVBS common),	Component(CVBS common)
		VIDEO	HDMI	HDMI	HDMI
		AUDIO	Stereo mini Jack	Stereo mini Jack	Stereo mini Jack
Connectivity	OUTPUT	RGB	DP1.2(Loop-out)	DP1.2(Loop-out)	DP1.2(Loop-out)
		AUDIO	Stereo mini Jack	Stereo mini Jack	Stereo mini Jack
	EXTERNAL CONTROL		RS-232C(In/Out) thru Stereo Jack, RJ-45	RS-232C(In/Out) thru Stereo Jack, RJ-45	RS-232C(In/Out) thru Stereo Jack, RJ-45
	EXTERNAL SENSOR		IR, Ambient Light	IR, Ambient Light	IR, Ambient Light
	Ту	ре	Internal	Internal	Internal
	Power Supply		AC 100 - 240 V~ (+/- 10 %), 50/60 Hz	AC 100 - 240 V~ (+/- 10 %), 50/60 Hz	AC 100 - 240 V~ (+/- 10 %), 50/60 Hz
		Max[W/h]	165	187	209
Power		Typical[W/h]	114	131	149
	Power	BTU(Max)	562.65	637.67	712.69
	Consumption	Sleep mode	less than 1W(with Ethernet)	less than 1W(with Ethernet)	less than 1W(with Ethernet)
		Off mode	less than 1W(with Ethernet)	less than 1W(with Ethernet)	less than 1W(with Ethernet)
	Dimension	Set	919.6 X 532.0 X 35.1	1054.5 X 608.5 X 35.1	1249.5 X 721.0 X 35.1
	(mm)	Package	985.0 X 634.0 X135.0	1141.0 X 719.0 X 140.0	1374.0 X 838.0 X 165.0
	Weight (kg)	Set	13.5	16.4	20.5
Mechanical		Package	16.1	20.1	25.8
Spec	VESA Mount		200*200mm	400*400mm	400*400mm
	Stand Type		Foot Stand(optional)	Foot Stand(optional)	Foot Stand(optional)
	Media Player Option Type		Embedded	Embedded	Embedded
	Bezel Width (mm)		13.5mm (Bottom 14.4mm)	14.6mm (Bottom 15.4mm)	16.5mm (Bottom 17.1mm)
		emperature	0°C~ 40°C	0°C~ 40°C	0°C ~ 40°C
Operation	Humidity		10~80%	10~80%	10~80%





(

			PE40C	PE46C	PE55C
Accessories	Included		Quick Setup Guide, Warranty Card, Application CD, Power Cord, D-Sub cable, Remote Controller, Batteries	uick Setup Guide, Warranty Card, Application CD, Power Cord, D-Sub cable, Remote Controller, Batteries	Quick Setup Guide, Warranty Card, Application CD, Power Cord, D-Sub cable, Remote Controller, Batteries
	Optional	Stand	STN-L4055AD	STN-L4055AD	STN-L4055AD
		Mount	WMN4070SD WMN250MD	WMN4270SD WMN250MD	WMN4270SD WMN250MD
		Specialty	CML400D (Ceiling Mount)	CML450D (Ceiling Mount)	CML450D (Ceiling Mount)
Media Player			SBB-A or PIM (Optional)	SBB-A or PIM (Optional)	SBB-A or PIM (Optional)
			Professional Heavy Usage LED LFD	Professional Heavy Usage LED LFD	Professional Heavy Usage LED LFD
		Processor	Cortex-A9 1GHz Dual Core CPU	Cortex-A9 1GHz Dual Core CPU	Cortex-A9 1GHz Dual Core CPU
	Internal Player	On-Chip Cache Memory	L1 (I/D) : 32KB / 32KB L2 (Unified) : 512KB	L1 (I/D) : 32KB / 32KB L2 (Unified) : 512KB	L1 (I/D) : 32KB / 32KB L2 (Unified) : 512KB
		Clock Speed	1GHz Dual	1GHz Dual	1GHz Dual
		Main Memory Interface	1Gbyte DDR3 Dual 32bit DDR3-667 (1333MHz)	1Gbyte DDR3 Dual 32bit DDR3-667 (1333MHz)	1Gbyte DDR3 Dual 32bit DDR3-667 (1333MHz)
		Graphics	2D & 3D Graphics Engine - Up to 1920x1080. 32bpp - Supports OpenGL ES	2D & 3D Graphics Engine - Up to 1920x1080. 32bpp - Supports OpenGL ES	2D & 3D Graphics Engine - Up to 1920x1080. 32bpp - Supports OpenGL ES
		Storage (FDM)	8GB (2.0GB Occupied by O/S, 6GB Available)	8GB (2.0GB Occupied by O/S, 6GB Available)	8GB (2.0GB Occupied by O/S, 6GB Available)
		Multimedia	Video Decoder - MPEG-1/2, H.264/AVC (Dual) - VC-1, JPEG, PNG Audio DSP (Decoder) - AC3 (DD), MPEG, DTS and etc.	Video Decoder - MPEG-1/2, H.264/AVC (Dual) - VC-1, JPEG, PNG Audio DSP (Decoder) - AC3 (DD), MPEG, DTS and etc.	Video Decoder - MPEG-1/2, H.264/AVC (Dual) - VC-1, JPEG, PNG Audio DSP (Decoder) - AC3 (DD), MPEG, DTS and etc.
		IO Ports	USB 2.0 * 2EA	USB 2.0 * 2EA	USB 2.0 * 2EA
		Operating System	Linux	Linux	Linux

Specifications

			LE32C	LE46C	LE55C
	Diagona	al Size	32"	46"	55"
	Тур		60Hz LED BLU	60Hz LED BLU	120Hz LED BLU
	Resolu		A1920x1080 (16:9)	1920x1080 (16:9)	1920x1080 (16:9)
			0.12123(H) x 0.3637(V)	0.17675(H) x 0.53025(V)	0.21(H) x 0.63(V)
	Active Displa		698.4(H) x 392.85(V)	1018.08(H) x 572.67(V)	1209.6(H) x 680.4(V)
Panel			350nit (To be fixed)	700nit (To be fixed)	700nit (To be fixed)
	Contrast Ratio		3000:1 (To be fixed)	4000:1 (To be fixed)	4000:1 (To be fixed)
	Viewing Angle(H/V)		178:178	178:178	178:178
	Response Time(G-to-G)		8ms	8ms	8ms
	Display Colors		16.7M	16.7M	16.7M
	Color Gamut		72%	72%	72%
	RGB		Analog D-SUB	Analog D-SUB	Analog D-SUB
		nab	-	-	
Connectivity	INPUT	VIDEO	DVI, HDMI 1, HDMI 2, CVBS Component(D-sub 15pin)	DVI, HDMI 1, HDMI 2, CVBS Component(D-sub 15pin)	DVI, HDMI 1, HDMI 2, CVBS Component(D-sub 15pin)
		AUDIO	Stereo mini Jack	Stereo mini Jack	Stereo mini Jack
		AUDIO	Stereo mini Jack	Stereo mini Jack	Stereo mini Jack
	EXTERNAL (CONTROL	RS232C(in/out) thru stereo jack	RS232C(in/out) thru stereo jack	RS232C(in/out) thru stereo jack
	Type		Internal	Internal	Internal
	Power Supply		AC 100 - 240 V~ (+/- 10 %), 50/60 Hz	AC 100 - 240 V~ (+/- 10 %), 50/60 Hz	AC 100 - 240 V~ (+/- 10 %), 50/60 Hz
Power		Max[W/h]	To be fixed	To be fixed	To be fixed
	Power Consumption	Typical[W/h]	To be fixed	To be fixed	To be fixed
		Sleep mode	less than 0.5W	less than 0.5W	less than 0.5W
		Off mode	less than 0.5W	less than 0.5W	less than 0.5W
	Dimension (mm)	Set	744.0 X 452.7 X 65.9 (To be fixed)	1061.0 x 619.8 x 51.7 (To be fixed)	1252.4 x 727.7 x 51.7 (To be fixed)
	Weight (kg)	Set	To be fixed	To be fixed	To be fixed
Mechanical	VESA Mount		200*200mm	400*400mm	400*400mm
Spec	Stand Type		Foot Stand (Optional)	Foot Stand (Optional)	Foot Stand (Optional)
	Media Player Option Type		PIM	PIM	PIM
	Bezel Width (mm)		20.2(L/R), 27.9(T/B)	19.9mm(Bottom 24.1mm)	19.9mm(Bottom 24.1mm)
	Operating Te	mperature	0°~ 40°C	0°C~ 40°C	0°C~ 40°C
Operation	tion Humidity		10~80%	10~80%	10~80%
Feature	Key		Professinal LED LFD for 24/7 business	Professinal LED LFD for 24/7 business	Professinal LED LFD for 24/7 business
	Special		Built in Speaker(10W + 10W), PIP/ PBP, Narrow Bezel, Light Weight, RS232 In/Out	Built in Speaker(10W + 10W), PIP/ PBP, Narrow Bezel, Light Weight, RS232 In/Out	Built in Speaker(10W + 10W), PIP/ PBP, Narrow Bezel, Light Weight, RS232 In/Out
Accessories_	Included		Quick Setup Guide, Warranty Card, Application CD, D-Sub cable, Power Cord, Remote Controller, Batteries	Quick Setup Guide, Warranty Card, Application CD, D-Sub cable, Power Cord, Remote Controller, Batteries	Quick Setup Guide, Warranty Card Application CD, D-Sub cable, Power Cord, Remote Controller, Batteries
		Stand	STN-L32D (To be fixed)	STN-L4055AD (To be fixed)	STN-L4055AD (To be fixed)
	Optional	Mount	WMN4070SD (To be fixed)	WMN4270SD (To be fixed)	WMN4270SD (To be fixed)
		Specialty	CML400D (Ceiling Mount)	CML450D (Ceiling Mount)	CML450D (Ceiling Mount)
	Media Player		PIM	PIM	PIM

11

SAMSUNG BROCHURE BROCHURE 10

